


## MONTHLY MEMBERSHIP PROGRESS REPORT

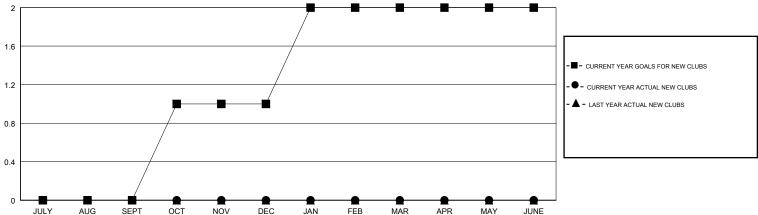
## District 25 E

Results as of: 09/30/2017

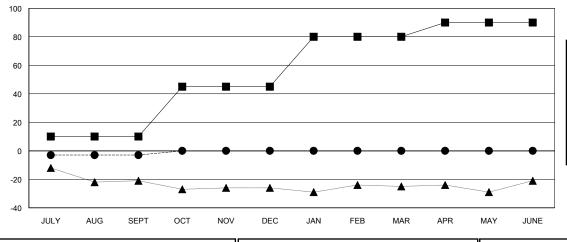




## GOALS AND ACTUAL NEW CLUBS CUMULATIVE







-■- MEMBER GROWTH NET GOAL
- ● - MEMBER GROWTH ACTUAL
- ▲ - LAST YEAR MEMBERSHIP ACTUAL

985 (64.59%)

540 (35.41%)

DROPPED CLUBS: 0	
DROPPED MEMBERS	
DECEASED	9
CLUB CANCELLED	0
OTHER	22
TOTAL	31

20 CLUBS OF 65 ADDED 1 OR MORE	
NEW MEMBERS	

	TOTAL FAMILY UNIT MEMBERS
CLICK HERE FOR CUMULATIVE	
MEMBERSHIP DATA	
	FAMILY MEMBERS PAYING HALF
	DUES

MALE

**FEMALE** 

**GENDER DISTRIBUTION** 

Women Percentage Fiscal Year Goal: 40%

542

279